Status of Noise Level in Jaipur City (April to June, 2018)





RAJASTHAN STATE POLLUTION CONTROL BOARD

PREFACE

Rajasthan State Pollution Control Board acknowledges the efforts of all the Board Officials associated with this work for monitoring the noise level at different locations in Jaipur city as per the provisions of Noise Pollution (Regulation & Control) Rules, 2000. It would not have been possible to compile this report on Status of Noise Level in Jaipur City from April to June, 2018 without their sincere support and efforts.

CONTRIBUTIONS

Overall Supervision	:	Sh. B.R.Chauhan, CSO				
Co-ordinators	:	Sh. S.N.Tikkiwal, SSO				
Report Preparation & Data Compilation	:	Ms Prasputita Nanda, JSO, Dr. Vimal Poswal, JSO				
Monitoring Team	:	Dr Sanjeev Kumar Sharma, SO Dr. Manoj Meena, JSO, Ms. Prasputita Nanda, JSO, Dr. Vimal Poswal, JSO, Ms. Suman Jhajharia, JSO, Ms Vandana Chaturvedi, JSO, Dr. Narain Bhoot, JSO, Sh OP Shardul, JSO				



Background:

In order to assess the impact of predominating Noise Level in Jaipur city, Noise Level Monitoring was conducted at 5 different locations in Jaipur City from April to June, 2018.

The Noise level monitoring was conducted day time (1100 hrs to 2200 hrs) and night time (2200 hrs onwards) for half hour interval at each location with sampling frequency of one second.

Monitoring Locations:

In order to maintain uniformity in monitoring, Residential, Commercial, and Silence zones were selected in respect of Noise Standards prescribed under the provisions of Noise Pollution (Regulation & Control) Rules, 2000. The monitoring network consisted of a total of 5 noise monitoring locations in Jaipur City.

Table 1							
S. No.	Name of the monitoring locations in	Category of Area /					
	Jaipur City	Zone					
1	Garden Behind Governor House, Civil Lines	Silence					
2	Nagar Nigam Office, Patel Marg, Mansarovar	Residential					
3	Science Park, Shastri Nagar	Residential					
4	Gali No. 3, Raja Park	Commercial					
5	Near Kotwali Thana, Chhoti Choupar	Commercial					

Monitoring Results:

The comparative statement of noise level monitoring conducted in Jaipur City is as under:



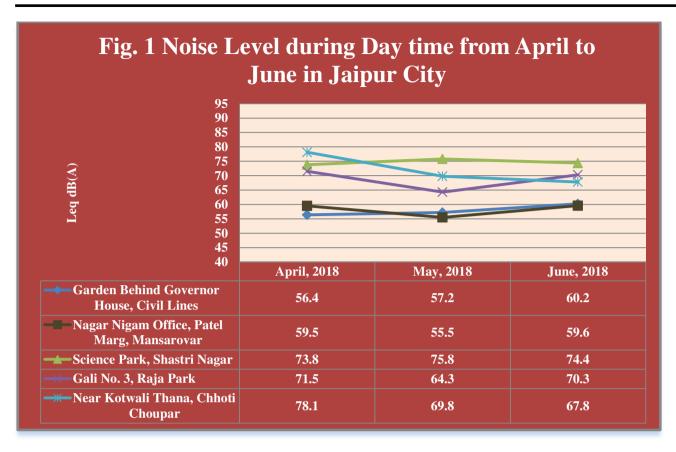
Table 2

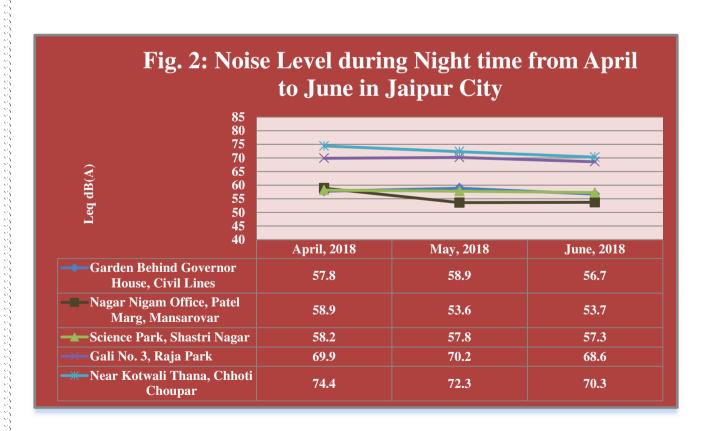
	Monitoring Locations										
Garden Behind			Nagar Nigam		Science Park,		Gali No.3,		Near Kotwali		
	Governor House,		ŕ		Shastri Nagar		Raja Park		Thana, Chhoti		
	Civil Lines		Marg,						Choupar		
			Mansarovar								
	Monitoring Silence Period Zone			Residential Zone			Commercial Zone				
Period											
	ie 1	ne	ы	ne	ıe	ne	ıe	ne	ıe	ne	
	Tin	Tü	Tin	Tir	Tin	Tir	Tin	Tü	Tin	Tir	
	Day Time	Night Time	Day Time	Night Time	Day Time	Night Time	Day Time	Night Time	Бау Тіте	Night Time	
	Γ	N	D	N	Γ	N	Γ	N	Γ	N	
April, 2018	56.4	57.8	59.5	58.9	73.8	58.2	71.5	69.9	78.1	74.4	
May, 2018	57.2	58.9	55.5	53.6	75.8	57.8	64.3	70.2	69.8	72.3	
June, 2018	60.2	56.7	59.6	53.7	74.4	57.3	70.3	68.6	67.8	70.3	
STANDARDS	50.0	40.0	55.0	45.0	55.0	45.0	65.0	55.0	65.0	55.0	

Interpretation:

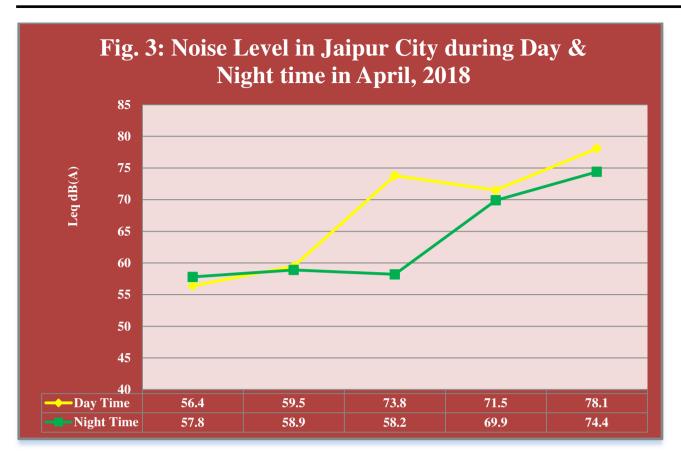
Comparison of Noise level of all monitoring locations from April to June, 2018 is at **Figure 1 & 2**; Comparison of Noise level of all monitoring locations from Day time to Night time is at **Figure 3 to Figure 5**.

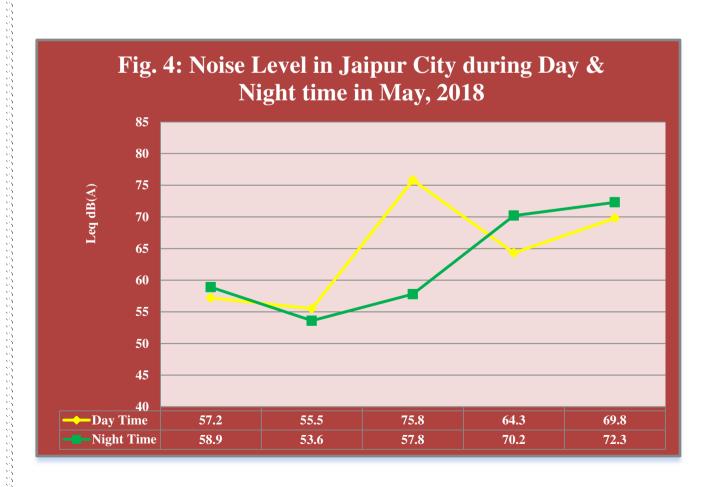




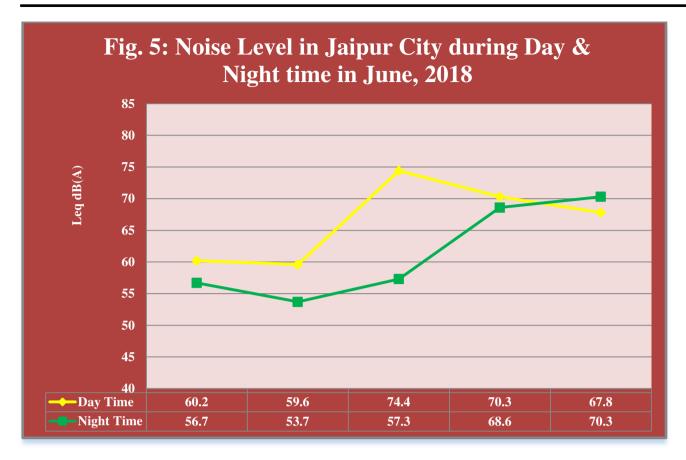












Conclusion:

During the monitoring period, the concentration of Leq dB(A) has exceeded the prescribed standards both during day and night time except at Gali No. 3, Raja Park during day time in May, 2018.

It has also been observed that there is no specific trend in data during the entire monitoring period i.e. from April to June, 2018 at Nagar Nigam Office, Patel Marg, Mansarovar (both day and night time), Gali No. 3, Raja Park (both day and night time), Garden Behind Governor House, Civil Lines (night time) and Science Park, Shastri Nagar (day time); while an increasing trend has been observed at Garden Behind Governor House, Civil Lines (day time). On the other hand a decreasing



Status of Noise Level in Jaipur City (April to June, 2018)

trend has been observed at Near Kotwali Thana, Chhoti Choupar (both day and night time), Science Park, Shastri Nagar (night time).

When the trend of noise level observed during day is compared to the noise level observed during night time, it is found that the concentration of noise level decreases from day time to night time at all locations except at Garden Behind Governor House, Civil Lines (April, May, 2018), Gali No. 3, Raja Park (May, 2018) and Near Kotwali Thana, Chhoti Choupar (May, June, 2018).

For further details, contact:

Smt. Aparna Arora,

Chairperson, Rajasthan State Pollution Control Board, e-mail:- chairperson@rpcb.nic.in

Sh. K.C.A. Arun Prasad,

Member Secretary, Rajasthan State Pollution Control Board, e-mail:- member-secretary@rpcb.nic.in Contact No.: 0141-5159600, 5159699

Sh. B.R. Chauhan,

Chief Scientific Officer, Rajasthan State Pollution Control Board, e-mail:- lab.rpcb@gmail.com

Contact No.: 0141-5159607